

Do's and Don'ts Of Bedding Care

Do...

your new mattress and indicate that the warranty. upholstery layers are conforming to your body's individual contours.

DO give your new mattress set time to is specifically engineered to contribute to "air" upon removal from its plastic the bed's overall comfort and support. packaging. Dispense of all plastic packaging as soon as possible.

DO use an appropriate frame and center damage the mattress. support for queen- and king-size sets. Using proper support will ensure your warranty remains in effect.

DO rotate your mattress as directed on **DO** keep your bedding clean. We suggest the inside of this warranty card to prolong using a waterproof mattress protector, the comfort and support life. Body especially if children use the bed. A soiled, impressions are a normal occurrence in dirty or spotted mattress voids this

> DO replace the old foundation when purchasing a new mattress. The foundation

> DO carry your mattress on its side. It's easier to handle and you'll be less likely to

> DO enjoy your new set of bedding. You should be prepared to take a minimum of 30 days to acclimate to a new mattress.

DON'T...

NEAR OPEN FLAME OR EXPOSE TO foundation. A good foundation is as FIRE. THIS MATTRESS IS NOT important as a good mattress, and a worn FLAME- OR FIREPROOF, AND CAN foundation will in many cases affect the IGNITE AND/OR BURN IF EXPOSED terms of your warranty. TO OPEN FLAME OR FIRE. WHEN IGNITED. BEDDING SOME MATERIAL CAN BURN RAPIDLY SMOKE **EMIT** HAZARDOUS GASSES.

DON'T smoke in bed. This mattress is fitted sheets. manufactured as required by federal law to resist, but not necessarily eliminate, ignition by smoldering cigarettes.

DON"T let anyone stand or jump on warranty rights. your mattress. It was not built for that kind of weight concentration and this would be considered abuse.

DON'T allow your mattress to get wet materials. because some upholstery materials may compress. Protect your investment with a quality waterproof mattress protector.

DON'T PLACE YOUR MATTRESS DON'T put a new mattress on an old

DON'T bend your mattress under any circumstances. Such treatment may damage the innerspring unit. Flex rather than bend the mattress when going through doorways, and don't bend the corners when putting on

DON'T remove the law tag label at the end of your mattress. This serves as a means of identification to establish your

DON'T use dry cleaning fluid of any type on your mattress. These chemicals will damage some of the construction

DON'T attempt to rotate the mattress by yourself. To avoid the damage to the mattress or the risk of personal injury, have



1220 WATT ST. JEFFERSONVILLE, IN 47130

(812) 288-8614 **BOWLESMATTRESS.COM**

Bowles Mattress Company appreciates your purchase of one of our fine products.

MANUFACTURER'S LIMITED WARRANTY

ADDITIONAL IMPORTANT INFORMATION

RETAIN THIS LIMITED WARRANTY INFORMATION IN THE CASE OF QUESTIONS REGARDING THE PRODUCT IN THE FUTURE.

THIS LIMITED WARRANTY EXTENDS ONLY TO THE ORIGINAL PURCHASER. PROOF OF PURCHASE IS NECESSARY TO VALIDATE THIS WARRANTY. (STORE BETWEEN MATTRESS & FOUNDATION)

DETACH THE WARRANTY CARD, COMPLETE THE INFORMATION AND MAIL TO BOWLES MATTRESS COMPANY OR YOU CAN GO ONLINE TO **BOWLESMATTRESS.COM** TO REGISTER YOUR WARRANTY.

YOUR NEW SET OF BEDDING HAS BEEN MANUFACTURED TO MEET THE FEDERAL GOVERNMENT FIRE STANDARD PASSED INTO LAW 7/1/07.

3 YEAR NON PRORATED LIMITED WARRANTY



YOUR WARRANTY PROTECTS YOU FROM THE DAY YOU PURCHASE YOUR SLEEP SET, AND CONTINUES ACCORDING TO THE PERIOD DESIGNATED ON THIS CARD. SHOULD YOUR MATTRESS BE DEFECTIVE BECAUSE OF FAULTY WORKMANSHIP OR STRUCTURAL DEFECTS, WE SHALL, AT OUR OPTION, REPLACE OR REBUILD YOUR MATTRESS WITHOUT COST. IN THE EVENT THAT WE REPAIR OR REPLACE YOUR MATTRESS SET, THIS WARRANTY CONTINUES YOUR PROTECTION FROM THE ORIGINAL DATE OF PURCHASE.

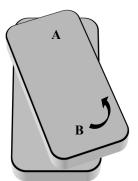
SEE INSIDE FOR WARRANTY COVERAGE AND EXCLUSIONS.

Rotating Your New Mattress will Extend the Comfort and Support Life of Your New Set

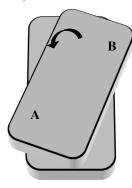
AVOID PERSONAL INJURY—DO NOT ATTEMPT TO ROTATE MATTRESS WITHOUT A PARTNER

ONE SIDED MATTRESS

To help "even-out" body impressions, rotate your mattress every other week for the first two months. Afterwards, rotate your mattress every season (or every three months) for more even wear.



1. Push at the opposite corners A and B while your mattress is lying flat.



2. Push alternately on corners A and B to position mattress fully on foundation.



3. And now your mattress is ready for a Better Night's Sleep.



1220 Watt Street Jeffersonville, IN 47130 812-288-8614 bowlesmattress.com

Warranty Coverage

Items covered: This warranty covers the following items during normal wear:

Mattress:

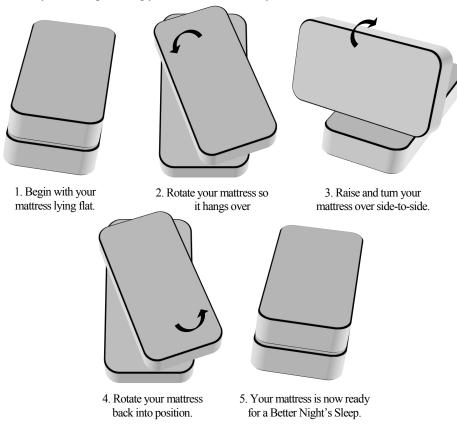
- ✓ Coils or wires that are loose or broken.
- ✓ Coils or wires that protrude or rip through the ✓ Squeaks, rattles or noises. fabric
- **✓** Body indentations of 1 1/2" or greater.
- **✓** Excessively lumpy feel.
- ✓ Sagging: Your mattress must be continuously supported by a matching foundation or equivalent, with an appropriate frame. The frame should include a center support with at least 5 legs or 5 hardwood cross slats for queen sets, and 6 legs with proper center bar support for king sets.

Foundation:

- **✓** Splits in the wood frame.
- **✓** Bent, loose or defective beams and/or center support rail.
- J Sagging: A proper bed frame must continuously support foundation. The frame should include a center support with at least 5 legs or 5 hardwood cross slats for gueen sets, and 6 legs with proper center bar support for king sets.

TWO SIDED MATTRESS

Turn the mattress over, end-to-end and side-to-side every other week for the first two months. Afterwards, turn it every season (or every three months) for more even wear. You may find it helpful to tag your mattress to remind you which direction to turn it next.



Items not covered: Items and damages not specifically listed in the "Warranty Coverage" section are not covered, including, for example:

- ➤ Mattress Fabric (including stains, soiling or burns).
- X Normal Wear
- X Border wires bent due to moving or bending the mattress.
- **★** Structural damage from using improper
- **★** Mattress damage due to an inappropriate foundation.

- **X** Comfort preference
- X Sheet Fit
- X Bed Height
- X Mattress or foundation damage due to abuse

X Transportation costs

X Replacement of another piece in the sleep set, unless such other piece is also defective.

May we contact you with information on new products, services or events in the future? Y N (circle one) ${\it 5hank}\ {\it 4ul}$

Rate your experience in purchasing a Bowles product (10=excellent, 1=poor) _______

Comments: _____